	316i	318i	320i	325i	325i xDrive	330i	330i xDrive	335i	335i xDrive	318d	320d	320d xDrive	325d	330d	330d xDrive	335d
Safety																
Airbags:																
Driver and front passenger airbags, with seat occupation detector for front passenger airbag					•					•	•	•				•
- Front-to-rear head airbags, covering the entire side window area																
- Side airbags for driver and front passenger, integrated in the seats																
Active headrests, front																
Brakes:	-															
- Disc brakes at the front, inner-vented																•
– Disc brakes at the rear, inner-vented																
Central locking with electronic immobiliser and crash sensor; fuel tank filler flap integrated in central locking																•
Dynamic Braking Lights, flashing																
Dynamic Stability Control (DSC, incl. ABS, CBC and Traction Mode DTC)				-	-	-	-	-	-				-	-	-	-
Dynamic Stability Control (DSC) with additional functions	-	-	-							-	-	-				
ISOFIX child seat fastening system at the front (with front-passenger airbag deactivation)																
ISOFIX child seat fastening system at the rear, with additional restraining points at the top	•						-			•	•	•	•	-	-	•
Safety bodyshell:																
 Bumper system with replaceable deformation elements at the front and rear designed to absorb impacts at speeds of up to 15 km/h 	•	•		•	•	•	-			•	•	•	•		-	•
- Integrated side impact protection in doors																
Seatbelts:																
 Ergonomic seatbelt system at the rear, with 3-point seatbelts for all rear seats and integrated belt catches, seatbelts in interior colour 	•	-	•	•	•	-	-	-		•	•	-	•	-	-	•
 Inertia-reel seatbelts at the front and for the two outer rear seats, with belt tensioner, seatbelts in interior colour 	•									•						•
Exterior design																
Bumpers in body colour																
Exhaust tailpipe, chrome matt																
Exterior mirrors in body colour, electrically adjustable, aspheric																
Exterior door handles, roof trim strips and bumpers in body colour																
Indicators in white (front)																
Metallic paint																
Ornamental front grille, kidney grille slats in black and chrome surround	•		•	-	-	-	-	_	-		•		-	-	-	-
Ornamental front grille, kidney grille slats in chrome and chrome surround	-	-	-							-	-	-			-	•
Shadow Line, high-gloss																
Trimming around side windows and window recess finishers in chrome	-	-	-	•	•		-	-		-	-	-			-	•

					Drive		Drive		Drive			cDrive			¢Drive	
	316i	318i	320i	325i	325i xDrive	330i	330i xDrive	335i	335i xDrive	318d	320d	320d xDrive	325d	330d	330d xDrive	335d
				-										-		
Equipment packages																
Comfort package: includes through-loading system, automatic air conditioning, PDC, rain sensor, radio Professional, Cruise Control																
Exterior mirrors package, incl. fold-in function, memory function and automatic parking function																C
Innovations package: comfort access, Xenon Headlights with Adaptive Headlights and headlight washing system, high-beam assistant																
Luggage compartment package: includes luggage net on the right, floor net, 12-V socket on the left, adjustable multi-segment under-floor storage space, bag holder, waterproof folding box																
M sports package: special aerodynamics package, light-alloy wheels double- spoke 194 M or, optionally, star-spoke 193 M, sports seats, M leather steering wheel																
Wheels																
Runflat tyres and runflat indicator																
Wheels:						_						_				
– Steel wheels with full wheel covers, 7 J x 16", 205/55 R 16 tyres				-	_	-	_	-	_			-	_	_	_	-
- Light-alloy wheels multi-spoke 282, 7 J x 16", 205/55 R 16 tyres						-	_	-	_				_	-	_	-
– Light-alloy wheels double-spoke 268, 7 J x 16", 205/55 R 16 tyres						-	_	-	_				_	_	_	-
– Light-alloy wheels star-spoke 283, 7 J x 16", 225/50 R 16 tyres						-	_	-	_				_	-	_	-
– Light-alloy wheels V-spoke 285, 8 J x 17", 225/45 R 17 tyres																
- Light-alloy wheels double-spoke 161, 8 J x 17", 225/45 R 17 tyres																
– Light-alloy wheels multi-spoke 284, 8 J x 17", 225/45 R 17 tyres																
Light-alloy wheels star-spoke 286 with mixed tyres, 8 J x 17", 225/45 R 17 front tyres, 8.5 J x 17", 255/40 R 17 rear tyres																
 Light-alloy wheels star-spoke 287 with mixed tyres, 8 J x 18", 225/40 R 18 front tyres, 8.5 J x 18", 255/35 R 18 rear tyres 																
Interior design																
Door sill finishers with BMW lettering in chrome																
Foot mats in velours																
Instrument panel with circular speedometer and rev counter displays, as well as fuel gauge and fuel consumption display, 335i with oil temperature display					•	•	•		•			•	•			Ŀ
Interior trims:																
– Satin Silver, matt																
– Aluminium high finish																
– Fine-wood trim Walnut, light																
– Fine-wood trim Burr Walnut																0
– Grey, high-gloss																0
– Black, high-gloss																C
Roofliner in Anthracite																0
Upholstery:																
- Vertex cloth										_						-
– Vertex cloth – Impulse cloth/leather combination																

					325i xDrive		330i xDrive		335i xDrive			320d xDrive			330d xDrive	
	316i	318i	320i	325i	325i>	330i	330i	335i	335i>	318d	320d	320d	325d	330d	330d	335d
Transmission and technology																
4-cylinder in-line diesel engine with four-valve technology	_	-	_	-	_	-	_	_	_				_	-	-	-
4-cylinder in-line petrol engine with four-valve technology				-	_	-	-	-	_	-	_	-	_	-	_	-
6-cylinder in-line diesel engine with four-valve technology	_	-	_	_	_	_	-	_	_	-	_	_				
6-cylinder in-line petrol engine with four-valve technology	-	-	_							-	_	-	_	-	_	-
6-speed manual transmission																-
6-speed automatic transmission with Steptronic																
Active Steering	-	-			_		-		_	-		-			_	
Auto Start/Stop function (in combination with 6-speed manual transmission)				-	-	-	-	-	-				-	-	-	-
BMW Diesel with BluePerformance (in conjunction with 6-speed manual transmission)	-	-	-	-	-	-	-	_	-	-	-	-	-		-	-
Brake Energy Regeneration																
Centre lock switch for central locking																
Common Rail Technology	-	-	-	-	-	-	-	-	-							
Diesel particle filter	-	-	-	-	-	-	-	-	-							
Double-joint spring strut front axle																
Double-VANOS										-	-	-	-	-	-	-
Emissions standard: EU4										-	-			-	-	
Emissions standard: EU5-compatible ¹	-	-	-	-	-	-	-	-	-			-	-			-
Five-link rear suspension																
Fuel guard for diesel models	-	-	-	-	-	-	-	-	-							
High Precision Injection (spray-guided direct injection)	•				-				-	-	-	-	-	-	-	-
Light-alloy cylinder head																
M leather steering wheel with gearshift paddles (only in conjunction with 6-speed automatic transmission)	-	-	-							-	-	-				
M sports suspension					-		-		-			-			-	
Optimum Shift Indicator (in combination with 6-speed manual transmission)																-
Power steering	-	-	-	-	-	-	-		-	-	-	-	-	-	-	
Servotronic					-			_	-		-		-	_	-	-
Sports leather steering wheel with gearshift paddles (only in conjunction with 6-speed automatic transmission)	-	-	-							-	-	-				
Turbocharger with variable turbine geometry	-	-	-	-	_	-	-	-	_							-
Twin Turbo	-	-	-	-	-	-	-			-	-	-	-	-	-	-
Variable Twin Turbo	-	-	-	-	-	-	-	-	-	-	-	-	-	-	-	-
xDrive all-wheel drive	-	-	-	-	•	-		_	•	-	-		-	-	-	-
Driver assistance																
Cruise Control, Active (ACC)	-	-	-							-	-	_				
Cruise Control (operated via control stalk)				-	-	_	-	_	-				-	-	-	-
					_		_	_	_				_	_	_	_

- - - 0 0 0 0 0 - - - 0 0 0 0

¹ Will be EU5-compliant once the EU5 standard enters into force, based on EU regulation 715/2007 [EC] dated 20 June 2007.

Cruise Control with braking function (operated via control stalk)

Park Distance Control (PDC) front and rear, or rear only

High-beam assistant

					ive		ive		ive			rive			rive	
	316i	318i	320i	325i	325i xDrive	330i	330i xDrive	335i	335i xDrive	318d	320d	320d xDrive	325d	330d	330d xDrive	335d
Light and sight																
Adaptive Headlights with variable light distribution, incl. turning lights																
Fog lights, including heated screenwasher nozzles and exterior mirrors																
Halogen headlights with four light rings used as daytime running lights																
Headlight washing system																
Interior and exterior mirrors with automatic anti-glare function																
Interior mirror with automatic anti-glare function																
Interior mirror with digital compass																
"LIGHTS ON" warning						-		-		_		-				
Lights package with vicinity lighting integrated in handles, exit lights at the front	-	-	-							-	-	-				
Lights package with vicinity lighting integrated in handles, exit lights at the front, reading lights front and rear, front footwell lights, illuminated vanity mirrors for driver and front passenger and soft light function at the rear				-	-	-	-	-	-				-	-	-	-
Rain sensor, incl. automatic driving lights																
Reading lights front and rear, front footwell lights, illuminated vanity mirrors for driver and front passenger and soft light function at the rear	-	-	-			•				-	-	-				•
Soft-light function at the front						-		-								
Taillights, including LED light rods and LED indicators			-			-		-		_						
Xenon Headlights for high and low beam, automatic headlight range control, LED indicators and four light rings used as daytime running lights																
Interior																
Air conditioning (incl. microfilter)						-		-								
Automatic air conditioning with rear air vents (including automatic air re-circulation, fogging and solar sensors and residual heat button)																
Auxiliary heating with remote control																
Climate comfort windscreen																
Heat insulation glass, green, all-round	-	-	-			-		-	_	_		-				-
Seats/seat comfort:												_				
 Headrests, three at the rear, all fold down Headrests, three at the rear, central headrest folds down 																
- Lumbar support for driver and front passenger seat, electric	_		-		-	-	_	-	-		_		-	-	_	-
- Seat adjustment, electric, with memory function for driver's seat																
- Seat adjustment, partly electric																
- Seat heating for driver and front passenger seat																
 Sports seats for driver and front passenger, with manual adjustment, incl. electric backrest width adjustment 																
- Standard seats with manual adjustment																
Steering wheels:																
 Leather steering wheel, three spokes, shift lever knob with chrome trim and handbrake lever handle in leather 		•										•				•
 Sports leather steering wheel, three spokes, shift lever knob and steering wheel with chrome trim and handbrake lever handle in leather 																
- M leather steering wheel, shift lever knob and handbrake lever handle in Aero leather																
- Multifunction buttons for steering wheel	-	-	-			-		-		-		-				-
Steering wheel heating for leather steering wheel and sports leather steering wheel																
Sunblinds for rear side windows, mechanical		-	_	_	_	_	_	_	_				_	_		
Sunblinds for rear side windows, mechanical Sunblind for rear window, electric Sun protection glazing																

					Drive		Drive		Drive			Crive			Chrive	
	316i	318i	320i	325i	325i xDrive	330i	330i xDrive	335i	335i xDrive	318d	320d	320d xDrive	325d	330d	330d xDrive	335d
Comfort and interior equipment																
Alarm system with radio remote control																
Armrest at the front, folding, with integrated storage compartment																
Armrest at the front, with individual adjustment																
Central armrest, rear, with two cupholders																
Comfort access																
Glass sliding/vent roof, electric, with comfort opening via car key																
Glove compartment, lockable and illuminated																
Lined luggage compartment, 460-litre capacity (335i and 335d: 450-litre capacity)	•	•		•		•	-			•	-	•	•		-	•
Luggage nets on front seat backs																
Personal Profile, personalisation of important operating functions																
Radio remote control for central locking, key with automatically recharging battery	•	•		•		•	-			•	-	•	•	•	-	•
Ski bag (in conjunction with through-loading system)																
Smoker's package, incl. front (with lid) and rear ashtrays and 12-V socket at the front																
Start/Stop button																
Storage compartment in the doors, front																
Storage tray in the centre console, front																
Storage compartment package (includes two fold-out cupholders at the front and rear, storage compartment on driver's side, two 12-V sockets and luggage nets on the front seat backs)																
Through-loading system (with asymmetrically split rear backrest, each section folding down separately), centre armrest with two cupholders																
Trailer tow hitch with pivot-mounted ball head and trailer stability control																
Window lifts, electric, front and rear, with open/close fingertip control, trap release and comfort opening/closing function	•										•					

					Drive		Drive		Drive			320d xDrive			330d xDrive	
	316i	318i	320i	325i	325i xDrive	330	330i xDrive	335	335i xDrive	318d	320d	320d)	325d	330d	330d >	335d
Entertainment, communication and information																
BMW ConnectedDrive – Telematics Services ¹ :																
– BMW Assist																
- BMW Online																
Navigation system ¹ :																
 Business, with 6.5" colour monitor, map and arrow display, combined CD/DVD drive, MP3 decoder, including iDrive Controller with direct menu control buttons, eight functional bookmarks, 2-tuner reception 																
 Business, with integrated mobile phone preparation with Bluetooth interface (incl. BMW Assist¹ and BMW Online¹) 																
 Professional, with high-definition 8.8" colour monitor, 3-D map and arrow display, DVD drive, hard disk drive for maps and audio data, MP3 decoder, including iDrive Controller with direct menu control buttons, eight functional bookmarks, 2-tuner reception 																
 Professional, with integrated mobile phone preparation with Bluetooth interface (incl. BMW Assist' and BMW Online') 																
- TV function for analogue and digital reception																
- Voice control system																
On-board computer (including Check Control)																
Radio/audio:																
- AUX-IN connection, incl. 12-V socket under the front armrest																
– BMW Individual High-End Audio System	-	-	-							-	-	-				
– CD changer (6 CDs), includes MP3 decoder, stowed in luggage compartment																
 DAB tuner for receiving additional digital audio broadcasts 																
– HiFi loudspeaker system																
– HiFi System Professional LOGIC7																
– Radio BMW Business CD, includes MP3 decoder																
- Radio BMW Professional CD, includes MP3 decoder, two-line display																
 USB/audio interface upgradeable to support connection of a mobile phone music player 																
Telephone, mobile phone preparation Business with Bluetooth interface (incl. BMW Assist ¹)																
Telephone, mobile phone preparation with Bluetooth interface																

316i 325i xDi 335i xDi 3330i xDi 3330i xDi 330d xDi 330d xDi 330d xDi 330d xDi 330d xDi 330d xDi
--

Weight												
Unladen, EU ¹	kg	1425 [1455]	1435 [1465]	1445 [1475]	1505 [1535]	1555 [1570]	1610 [1625]	1505 [1520]	1505 [1520]	1600 [1610]	1610 [1625]	1655
Unladen, EU ¹ (xDrive)	kg				1615 [1635]	1655 [1670]	1720 [1735]		1600 [1615]		1710 [1725]	-
Max. permissible	kg	1870 [1900]	1880 [1910]	1890 [1920]	1950 [1980]	2000 [2015]	2055 [2070]	1950 [1965]	1950 [1965]	2045 [2055]	2055 [2070]	2100
Max. permissible (xDrive)	kg	_	_	_	2060 [2080]	2100 [2115]	2165 [2180]	_	2045 [2060]	_	2155 [2170]	
Permitted load	kg	520	520	520	520	520	520	520	520	520	520	520
Permitted axle load, front/rear	kg	860 [1055]	895/1060	895/1060	935/1080	950/1100	995/1100	925/1080	925/1080	985/1105	995/1110	1015/1120
Permitted roof load	kg	75	75	75	75	75	75	75	75	75	75	75
Permitted trailer load, unbraked ²	kg	695	695	695	745	750	750	745	745	750	750	750
Permitted trailer load, braked, max. 12% gradient ²	kg	1100	1250 [1400]	1400 [1500]	1600 [1600]	1700 [1700]	1700 [1700]	1600 [1600]	1600 [1600]	1800	1800	1800
Permitted trailer load, braked, max. 8% gradient ²	kg	1500	1600 [1600]	1600 [1600]	1700 [1700]	1800 [1800]	1800 [1800]	1700 [1700]	1800 [1800]	1800	1800	1800
Permitted towbar download	kg	75	75	75	75	75	75	75	75	75	75	75
Engine ^{3,4}				·		·			·		·	
Cylinders/valves		4/4	4/4	4/4	6/4	6/4	6/4	4/4	4/4	6/4	6/4	6/4
Capacity	CC	1599	1995	1995	2996	2996	2979	1995	1995	2993	2993	2993
Stroke/bore	mm	75.7/82.0	90.0/84.0	90.0/84.0	88.0/85.0	88.0/85.0	89.6/84.0	90.0/84.0	90.0/84.0	90.0/84.0	90.0/84.0	90.0/84.0
Max. output	kW/rpm	90/6000	105/6000	125/6700	160/6100	200/6700	225/5800	105/4000	130/4000	145/4000	180/4000	210/4400
	hp/rpm	122/6000	(143/6000)	(170/6700)	(218/6100)	(272/6700)	(306/5800)	(143/4000)	(177/4000)	(197/4000)	(245/4000)	(286/4400
Max. torque	Nm/rpm	160/4250	190/4250	210/4250	270/ 2400–4200	320/ 2750–3000	400/ 1300–5000	300/ 1750–2500	350/ 1750–3000	400/ 1300–3250	520/ 1750–3000	580/ 1750–225
Compression ratio	:1	12.0	12.0	12.0	12.0	12.0	10.2	16.0	16.0	17.0	16.5	17.0
Transmission												
Standard transmission ratios	I/II:1	4.32/2.46	4.32/2.46	4.32/2.46	4.32/2.46	4.35/2.50	4.06/2.40	4.00/2.11	5.14/2.83	5.08/2.80	5.08/2.80	4.17/2.34
	III/IV:1	1.66/1.23	1.66/1.23	1.66/1.23	1.66/1.23	1.67/1.23	1.58/1.19	1.38/1.00	1.80/1.26	1.78/1.26	1.78/1.26	1.52/1.14
	V/VI/R:1	1.0/0.85/3.94	1.0/0.85/3.94	1.0/0.85/3.94		1.0/0.85/3.93	1.0/0.87/3.68	0.78/0.65/3.19	1.0/0.83/4.64	1.0/0.84/4.61	1.0/0.84/4.61	0.87/0.69/3
Final drive ratio	:1	3.64	3.39	3.46	3.07	3.15	3.08	3.07	2.56	2.35	2.35	2.81

Performance												
Top speed	km/h	210 [207]	210 [210]	228 [226]	2505 [248]	2505 [2505]	2505 [2505]	210 [210]	230 [228]	235 [233]	2505 [2505]	250⁵
Top speed (xDrive)	km/h	-	-	-	244 [242]	2505 [2505]	2505 [2505]	-	224 [222]	-	247 [247]	-
Acceleration 0–100 km/h	sec	10.8 [11.9]	9.1 [9.9]	8.2 [8.9]	6.7 [7.1]	6.1 [6.3]	5.6 [5.8]	9.3 [9.4]	7.9 [8.0]	7.4 [7.6]	6.1 [6.2]	6.0
Acceleration 0–100 km/h (xDrive)	sec	-	_	-	7.3 [7.7]	6.2 [6.4]	5.5 [5.6]	-	8.2 [8.3]	-	5.9 [6.0]	-
Acceleration 80–120 km/h in 4th/5th/6th gear (with standard transmission)	sec	11.1/14.8/—	9.4/12.4/—	8.3/11.0/—	7.3/9.1/—	6.2/7.7/—	5.3/6.3/—	8.4/11.3/—	6.6/8.4/—	6.4/8.2/—	4.8/6.1/—	-
Acceleration 80–120 km/h in 4th/5th/6th gear (xDrive)	sec	_	_	_	8.3/10.2/—	7.0/9.0/—	5.9/7.1/—	-	6.9/8.7/—	_	5.1/6.5/—	-

Fuel consumption ^{3, 4}												
Urban	l/100 km	7.7 [8.5]	7.9 [8.5]	8.4 [8.9]	9.8 [9.7]	9.9 [9.9]	13.2 [13.1]	5.7 [7.1]	6.0 [7.1]	7.6 [8.1]	7.3 [8.0]	9.1
Urban (xDrive)	l/100 km	-	-	-	10.9 [10.8]	11.0 [11.0]	14.1 [13.8]	-	6.7 [7.9]	-	8.3 [8.8]	-
Extra-urban	l/100 km	4.9 [5.2]	4.8 [5.2]	4.8 [5.1]	5.5 [5.6]	5.6 [5.6]	6.7 [6.9]	4.1 [4.4]	4.1 [4.4]	4.6 [5.1]	4.8 [5.2]	5.3
Extra-urban (xDrive)	l/100 km	-	-	-	6.1 [6.2]	6.2 [6.2]	7.1 [7.3]	-	4.6 [4.8]	-	5.5 [5.7]	-
Combined	l/100 km	5.9 [6.4]	5.9 [6.4]	6.1 [6.5]	7.1 [7.1]	7.2 [7.2]	9.1 [9.2]	4.7 [5.4]	4.8 [5.4]	5.7 [6.2]	5.7 [6.2]	6.7
Combined (xDrive)	l/100 km	_	-	-	7.9 [7.9]	8.0 [8.0]	9.7 [9.7]	-	5.4 [5.9]	-	6.5 [6.8]	-


For an explanation of the footnotes see the following page.

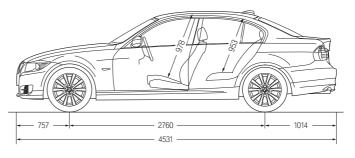
|--|

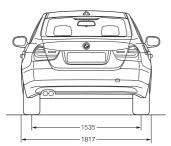
Fuel consumption ^{3, 4}												
CO ₂ emissions	g/km	142 [154]	142 [152]	146 [156]	170 [170]	173 [173]	218 [221]	123 [144]	128 [144]	153 [164]	152 [164]	177
CO ₂ emissions (xDrive)	g/km	_	-	-	189 [189]	193 [193]	232 [232]	-	143 [156]	-	171 [178]	-
Tank capacity, approx.	I	63	63	63	63	63	63	61	61	61	61	61

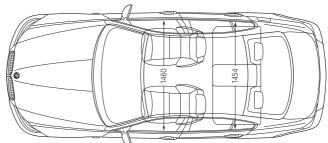
Wheels											
Tyre dimensions	205/55 R 16 H	205/55 R 16 H	205/55 R 16 V	205/55 R 16 W	225/45 R 17 W	225/45 R 17 W	205/55 R 16 H	205/55 R 16 V	225/45 R 17 W	225/45 R 17 W	225/45 R 17 W
Wheel dimensions	7 J x 16	8 J x 17	8 J x 17	7 J x 16	7 J x 16	8 J x 17	8 J x 17	8 J x 17			
Material	Steel	Steel	Steel	Light-alloy	Light-alloy	Light-alloy	Steel	Steel ⁸	Light-alloy	Light-alloy	Light-alloy

Electrical system												
Battery capacity	Ah	90 [70]	90 [70]	90 [70]	80	80	80	90	90 [80]	90	90	90
Alternator output	А	180	180	180	155 [180]	155 [180]	180	180	180	150	180	180
	W	2520	2520	2520	2170 [2520]	2170 [2520]	2520	2520	2520	2100	2520	2520









All dimensions in millimetres. Luggage compartment capacity (as per VDA standard): 460 litres (16.2 cu ft), for 335i and 335d: 450 litres (15.9 cu ft).

- ¹ The figure quoted includes a 90 per cent tank filling, 68 kg for the driver and 7 kg for luggage. Unladen weight applies to vehicles with standard equipment. Optional equipment may increase this figure.
- ² The overall weight of the trailer may not exceed the maximum permissible trailer load plus the maximum permissible towbar download.
- ³ The petrol engines are designed for RON 98 fuel. They may be run on RON 95 or RON 91 fuel (335i: not less than RON 95) with a decrease in engine power.
- ⁴ All the engines comply with the EU4 emissions standard. (The 318d, 320d, 330d and 330d xDrive are EU5-complatible (will be EU5-compliant once the EU5 standard enters into force, based on EU regulation 715/2007 [EC] dated 20 June 2007). The 330d with manual transmission and optional BluePerformance technology complies with EU6). Fuel consumption is determined in accordance with the ECE driving cycle made up approximately one-third urban traffic and two-thirds extra-urban driving (based on the distance coverd). CO₂ emissions are measured in addition to fuel consumption.
- Electronically limited.
- ⁶ Comes with 6-speed automatic transmission as standard.
- ⁷ Track width of the 330i, 335i, 325d, 330d and 335d models is 1,500 mm at the front, and 1,529 mm at the rear.
- ⁸ 320d xDrive: 7 J x 16, light-alloy wheels with 205/55 R 16 W tyres.

Values in [] apply to vehicles with 6-speed automatic transmission.

All optional equipment in this catalogue is available fully installed ex works. For any additional wishes you may have, please see our comprehensive Accessories Catalogue, available from your BMW partner, who will be happy to advise you.