The new BMW 3 Series Saloon





Sporty, stylish, elegant – as a driver, one might almost become jealous.

M&YB 4596

Many follow the new trend. BMW EfficientDynamics was the one to establish it.

10000



What you see will thrill you. What you don't see will reassure you. *****

1

VB

STREET





You drive and iDrive handles the rest.



Escape from the everyday – every day.

This has gone in.

The pleasure you get from driving a BMW is the result of fine engineering – always setting the benchmark because it is based on much more than engine power. This is the tradition behind BMW EfficientDynamics. It includes the visionary CleanEnergy hydrogen-powered engine, already used in a number of completely emission-free BMW 7 Series saloons. Also going into production soon is the BMW ActiveHybrid – an intelligent, demand-oriented combination of internal combustion engine and electric motor. And every BMW already includes the multi–award-winning BMW EfficientDynamics technology package as standard that boosts dynamics even further whils similaneously reducing fuel consumption and CO, emissions.

High Precision Injection

In this cutting-edge generation of petrol direct injection, the Piezo injectors are positioned very close to the spark plugs. They inject the fuel at high pressure and with extreme precision. The injectors' central positioning means only part of the combustion chamber needs to be filled with an ignitable petrol-air mixture. This enables efficient, "lean" engine operation, especially in the heavily used part-throttle range.

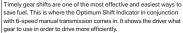
BMW BluePerformance

When equipped with the G-speed manual transmission, the new BMW 330d Saloon is optionally available with the new BMW BluePerformance technology. This uses an NOx storage catalytic converter to store the nitrogen oxides produced by lean-burn combustion. Brief, cyclical intervals in which a rich mixture is burned then reduce nitrogen emissions to a minimum. In this way, the BMW 330d Saloon with BluePerformance technology arready meets the fluture EUG emissions standard.

Auto Start/Stop function

BMW four-cylinder engines with 6-speed manual transmission automatically shut down when the vehicle is stationary, for example at a red light or in a jam, when the driver activates the clutch and switches to neutral. The engine restarts as soon as the clutch is activated again. This innovation significantly reduces fuel consumption, especially in city traffic.

Optimum Shift Indicator



Air vent control

Engine management monitors the engine's cooling requirements while driving, rendering a permanent airstream through the radiator unnecessary. The air vents in front of the radiator open or close depending on the environmental temperature and road speed. When shut they improve aerodynamics, shorten the engine's warm-up time and so reduce fuel consumption.

Electrical steering

Unlike conventional, hydraulic steering systems the electrical steering only uses energy during actual steering. When the steering wheel positior is constant – for example at high speed along the motorway – the electric motor is inactive.

Tyres with reduced rolling-resistance While driving, tyres are constantly changing shape. This uses up energy and thus fuel. Tyres with reduced rolling-resistance have an improved design and use special materials for their road treads and side walls, thus reducing deformation.

Brake Energy Regeneration

To supply a battery with electrical energy, the generator (alternator) is permanently driven using engine power, which demands additional fuel consumption. Brake Energy Regeneration means the generator usually only generates electricity when the driver either takes the foot off the accelerator or brakes – previously unused kinetic energy is transformed in coasting mode into electrical energy before being fed into the battery. In this way, electricity is generated while coasting, without consuming fuel.

4

Some BMW EfficientDynamics features are dependent on the car's equipment and are not available for all model variants. Your BMW partner will be happy to provide you with information on all equipment details. And this is what comes out.

BMW already offers 23 models with CO₂ emissions of 140 g/km and significantly less. But hat's just for starters. We're carrying on our research with EfficientDynamics – in the quest to bring you more driving pleasure and less emissions.

www.bmw.com/EfficientDynamics





□ Xenon Headlights for high and low beam, incl. LED indicators and automatic headlight range control, provide much better illumination of the road ahead at night or in poor visibility. □ Adaptive Headlights with variable light distribution and turning lights*, headlights are directed into the bend as soon as the vehicle starts cornering.



■ Ornamental front grille with special surround and chrome kidney slats. Models with four-cylinder in-line engines (316i, 318i, 320i, 318d and 320d) come with the kidney slats in Black.



■ Door sill finishers in chrome with BMW lettering.





□ Rain sensor with automatic driving lights control: once activated, the rain sensor will automatically switch on the windscreen wipers when it begins to rain, adjusting the wiper frequency in line with rainfall intensity. The integrated automatic driving lights control will switch on the low beam automatically at dusk and in tunnels.



□ **High-beam assistant** supports the driver at night by automatically switching to low beam when there is oncoming traffic or another car ahead, or when the road is sufficiently illuminated.



□ Lights package with reading lights front and rear, illuminated vanity mirrors, front footwell lights and soft light function for rear passengers. Includes exit lights and vicinity lighting integrated in the exterior door handles. When the doors are unlocked, this ensures even illumination of the entry/exit area, for safe and convenient vehicle entry/exit.



xDrive is an intelligent all-wheel drive system that varies the torque split between the front and rear wheels in line with requirements, for added traction, directional stability and safety (available on 325i, 330i, 335i, 320d and 330d).



□ **Trailer tow hitch,** incl. trailer stability control, with electric unlocking via a switch in the luggage compartment. If the trailer hitch is not needed, it can be folded away mechanically.



Steel wheels with full wheel covers, 7 J x 16", 205/55 R 16 tyres (on 316i, 318i, 320i, 318d and 320d).



□ **BMW light-alloy wheels** multi-spoke styling 282, 7 J x 16", 205/55 R 16 tyres (standard on 325i).



□ **BMW light-alloy wheels** double-spoke styling 268, 7 J x 16", 205/55 R 16 tyres.



□ **BMW light-alloy wheels** star-spoke styling 283, 7 J x 16", 225/50 R 16 tyres.



□ **BMW light-alloy wheels** V-spoke styling 285, 8 J x 17", 225/45 R 17 tyres (standard on 330i, 335i, 325d, 330d and 335d).



 \square BMW light-alloy wheels double-spoke styling 161, 8 J x 17", 225/45 R 17 tyres.



□ **BMW light-alloy wheels** multi-spoke styling 284, 8 J x 17", 225/45 R 17 tyres.



□ **BMW light-alloy wheels** star-spoke styling 286 with mixed tyres, 8 J x 17", 225/45 R 17 tyres at the front, 8.5 J x 17", 255/40 R 17 tyres at the rear.



□ **BMW light-alloy wheels** star-spoke styling 287 with mixed tyres, 8 J x 18", 225/40 R 18 tyres at the front, 8.5 J x 18", 255/35 R 18 tyres at the rear.



■ Leather steering wheel (375 mm diameter), three spokes, incl. gearshift lever handle with chrome trim and handbrake lever handle finished in leather.

■ Multifunction buttons integrated into the steering wheel can be used to operate the radio, CD player and telephone (optional) while on the move.



□ Sports leather steering wheel with multifunction buttons (369 mm diameter), three spokes, with chrome trim on gearshift lever handle and steering wheel and handbrake lever handle finished in leather, multifunction buttons for remote control of radio/telephone (optional).



□ **M leather steering wheel** provides excellent grip due to its thicker rim. The integrated multifunction buttons can be used to operate the radio, CD player and telephone (if installed).



□ Steering wheel heating for leather steering wheel and sports leather steering wheel quickly warms up the steering wheel rim at the press of a button – for added comfort in winter.



Start/Stop button for starting the engine. After inserting your ignition key, you can start and stop the engine by pressing this button.



□ **Cruise Control** stores any desired speed upwards of approx. 30 km/h and maintains it, as displayed on the instrument panel. After accelerating, the system automatically returns to the pre-set speed. Braking deactivates this function. The six-cylinder models come with an additional braking function.



□ Voice control enables control of radio stations, navigation destinations or telephone entries shown in the Control Display.



□ Active Cruise Control (ACC) enables comfortable driving at a pre-selected speed. When driving in columns of traffic, your BMW adapts to the speed of a slower preceding vehicle and automatically maintains a pre-set distance (for six-cylinder models only).



■ Instrument panel with analogue indicators and red backlighting, speedometer with integrated fuel gauge, rev counter with fuel consumption display (on 335i with oil temperature display), digital display for mileage and trip counter, outside temperature display and clock.



On-board computer displays information about average speed, average fuel consumption and range.



■ Optimum Shift Indicator¹ tells you when shifting to another gear would save fuel. The system indicates whether you should shift up or down and adapts its recommendations to your driving style. When accelerating, for example, the next shift indication comes at the point where a higher gear would enable you to continue accelerating at the same rate, but with reduced fuel consumption.



■ Auto Start/Stop display in the Info Display tells you when the engine has been switched off by the Auto Start/Stop function (for example at traffic lights or in a traffic queue). The display is switched off when the engine is restarted automatically (on all four-cylinder models with manual transmission).



□ Navigation system Professional³, incl. DVD drive, iDrive Controller with direct menu control buttons, eight functional bookmarks, integrated hard disk for audio files and navigation data, 3-D map display and high-resolution 8.8" monitor.



□ Navigation system Business³, incl. combined CD/DVD drive, iDrive Controller with direct menu control buttons, eight functional bookmarks and MP3 decoder; 6.5" monitor with map and arrow display.



□ Park Distance Control (PDC)², for front and rear or rear only, facilitates the process of parking and manoeuvring in confined spaces, giving you an acoustic signal for the distance between your car and an obstacle. In conjunction with the navigation system³, PDC will also provide a visual indication on the monitor display.



□ **TV function**². The 8.8" display can be used as a TV set while the vehicle is stationary. Enables reception of terrestrial analogue and digital (DVB-T) television programmes (only in combination with Navigation system Professional³).



□ Auxiliary heating with remote control² – ideal e.g. in winter and on cold days. When you get into your car, the windows are already free of ice and the interior is cosy and warm.



Air conditioning system, incl. microfilter and air recirculation switch, ensures comfortable climatic conditions in the vehicle interior at any time of the year, with manual adjustment of air volume and distribution.

¹ For vehicles with 6-speed manual transmission

² Pictured here with the 8.8" monitor of the optionally available Navigation system Professional³.

³ Navigation system not available in all countries. Please consult your BMW partner.



□ Automatic air conditioning, incl. AAR, microfilter, fogging and solar sensors and residual heat button, rapidly provides the desired climatic conditions in the interior and maintains the selected temperature. With individual temperature control at the front (left/ right), air-conditioned storage compartment in the centre console and ventilation and air conditioning for the rear passengers.



■ Radio BMW Business CD, 4-channel amplifier, aerial diversity, AUX-IN connection, scan function, CD drive, MP3 decoder, automatic volume control, six loudspeakers (four mid-range speakers/tweeters, two central subwoofers under the front seats).



□ Radio BMW Professional, same features as BMW Business CD, plus two-line display to show detailed info on telephone numbers, names or on-board computer functions. □ DAB tuner enables reception of digital audio broadcasts.



□ BMW Individual High-End Audio System features extraordinary high-performance speakers with exclusive neodymium magnet drivers that create an acoustic experience comparable to a live concert. Volume and equalizing automatically adjust to the vehicle speed (available for the six-cylinder models).



☐ HiFi loudspeaker system with ten loudspeakers for brilliant sound. ☐ HiFi System Professional LOGIC7 provides truly outstanding sound. The system features 13 loudspeakers and an optional surround mode to create a luxurious soundscape all around you. The central bass concept with subwoofers makes for an authentic bass sound.



AUX-IN port for an external audio device, such as an MP3 player.

□ USB/audio interface for USB stick or MP3 player, upgradeable to support connection of a mobile phone music player. Titles shown on the Control Display (only with navigation system¹). Controlled via the multifunction steering wheel, radio Professional or navigation system¹ (both optional).



□ Preparation for mobile phone with Bluetooth interface including hands-free equipment, connection for charger and outside aerial. A separately available snap-in adapter enables connection of a Bluetooth-compatible mobile phone, which can also be operated via iDrive (in conjunction with navigation system¹). For mobile phone options contact your BMW partner.



■ 6-speed manual transmission for a very sporty drive. Smooth, with perfect ratios and precise, short-throw gearshifts. The tight spacing of gear ratios means that you can make even more individual use of the engine power provided (not available on 335d).



□ 6-speed automatic transmission with Steptronic and ATM (Adaptive Transmission Management). The gearshift mechanism enables very fast, immaculate gear changes – for truly dynamic performance (standard on 335d).



Sports leather steering wheel with gearshift
 paddles and multifunction buttons (shown
 here) for a sporty gearshift experience (available
 for six-cylinder models, only in combination
 with 6-speed automatic transmission).
 M leather steering wheel with gearshift
 paddles and multifunction buttons (available
 for the six-cylinder models, only in combination
 with 6-speed automatic transmission).



■ Standard seats (shown here with optional Dakota leather in Grey) with manual seat adjustment, including seat height adjustment for driver and front passenger and active headrests.



□ **Sports seats** for driver and front passenger with active headrests (shown here with optional Dakota leather in Beige). Optimum lateral support is ensured by continuously variable electric backrest width adjustment. Seat height, backrest angle, seat angle and thigh support are manually adjustable.



□ Seat heating for driver and front passenger (three settings): seat surface, sides and backrest are heated and quickly radiate comfortable warmth.



□ Seat adjustment, partly electric, for front seats, with electric seat height and backrest adjustment, and manual adjustment of fore/aft position and seat angle.

□ Seat adjustment, electric, functions as above, plus electric fore/aft and seat angle adjustment, and memory function for driver's seat and exterior mirrors (incl. automatic parking function).



Lumbar support for driver and front passenger, electrically adjustable horizontally and vertically, for ergonomically perfect seat position and back muscle support.



■ Window lifts, electric, front and rear, with open/close toll-booth function, comfort opening/ closing function and trap release on all windows.



Armrest at the front, folding, with integrated storage compartment.



□ Storage compartment package with luggage nets on the front seat backs (standard for six-cylinder models), two fold-out cupholders at the front and storage compartments on the driver's side and in the rear. Two 12-V sockets complement this package.



Glass sliding/vent roof, electric, with wind deflector and comfort opening function via the car's remote control unit.



□ Interior mirror, including front reading lights, with automatic anti-glare function and large surface area. The dazzle from following vehicles is automatically reduced when the amount of incident light exceeds a defined limit.

Garage door opener for added

convenience. The self-teaching remote control unit enables you to open and close your garden gate or garage door from within your vehicle.



□ Alarm system: in the event of an attempted break-in or any tampering with the vehicle, the alarm system emits an acoustic signal and immediately switches on the hazard warning lights.



□ Comfort access system for opening and locking the vehicle without having to operate the radio remote control. It's enough to have the ignition key in your pocket, briefcase or handbag. In addition, the engine can be started without the need for a key, using the Start/Stop button.



Storage tray¹, open, for depositing small items such as keys or a mobile phone.



□ **Rear seat backrest,** with asymmetric 60/40-split folding option. Each section can be folded down separately (in conjunction with through-loading system).



□ **Through-loading system** with asymmetric 60/40-split folding backrest, including rear centre armrest and two cupholders integrated into the rear armrest.



□ Ski bag (in conjunction with through-loading system) for clean and safe transportation of up to four pairs of skis with up to four people on board. If the ski bag is not required, it can be tucked away out of sight.



□ **Two rear cupholders,** integrated into the centre armrest (standard on all six-cylinder models).



□ **Two cupholders at the front** (in conjunction with storage compartment package), integrated into the dashboard.



□ **Sunblind** for rear window, electric, deflects intense sunlight and provides effective protection from prying eyes.

□ **Sunblinds** for rear side windows, mechanical. □ **Rear headrests**, folding: the left and right rear headrests can be folded down as well, for improved rearview visibility.



□ BMW Welt: taking delivery of a car has always ranked among the best moments for any car driver. Now that moment can become a truly unforgettable day – at the new BMW Welt, the experience and delivery centre in Munich, Germany. Visit the Museum, tour the plant or explore the Technology studio: BMW Welt brings you the true fascination of BMW. Experience more online at www.bmw-welt.com.

M&ZL 4532

Not even air can resist it.

□ M sports package. The special aerodynamics package makes for a particularly sporty exterior. The more powerful front air dam with its integrated spoiler creates an even more athletic look. This is complemented by the M sports suspension, chrome tailpipes and the high-gloss Shadow Line finish, as well as 17° BMW light-alloy wheels with double-spoke styling 194 M (pictured on the left) as standard. 18° BMW light-alloy wheels with star-spoke styling 193 M are available as an option. In the interior, sports seats featuring exclusive cloth/Alcantara upholstery, the M multifunction leather steering wheel, Aluminium Glacier Silver interior trim and an Anthracite roofliner add sporting style. The finishing touches are provided by the M door sill finishers, M footrest and shortened shift lever knob with M lettering. The exterior colour Le Mans Blue metallic is available exclusive jor the M sports package.



□ BMW light-alloy wheels star-spoke styling 193 M with mixed runflat tyres: 8 J x 18[°] wheels and 225/40 R 18 tyres at the front, 8.5 J x 18[°] wheels and 255/35 R 18 tyres at the rear.

□ M sports package, rear apron: the

integrated diffuser makes for a very dynamic appearance. The sporty look is further enhanced by a rear spoiler and side skirts.





M leather steering wheel: provides excellent grip due to its thicker rim. The integrated multifunction buttons can be used to operate the radio, CD player and telephone (if installed).



Aluminium Glacier Silver interior trim adds sporting appeal in the interior.

Sports seats: for optimum lateral support. The exclusive Blue Shadow cloth/Alcantara upholstery underlines the high-quality appeal of this equipment option.

	316i	318i	320i	325i	325i xDrive	330i	330i xDrive	335i	335i xDrive	318d	320d	320d xDrive	325d	330d	330d xDrive	335d
Safety																
Airbags:																
Driver and front passenger airbags, with seat occupation detector for front passenger airbag					•					•	•	•				•
- Front-to-rear head airbags, covering the entire side window area																
- Side airbags for driver and front passenger, integrated in the seats																
Active headrests, front																
Brakes:	-															
- Disc brakes at the front, inner-vented																•
– Disc brakes at the rear, inner-vented																
Central locking with electronic immobiliser and crash sensor; fuel tank filler flap integrated in central locking	•															•
Dynamic Braking Lights, flashing																
Dynamic Stability Control (DSC, incl. ABS, CBC and Traction Mode DTC)				-	-	-	-	-	-				-	-	-	-
Dynamic Stability Control (DSC) with additional functions	-	-	-							-	-	-				
ISOFIX child seat fastening system at the front (with front-passenger airbag deactivation)																
ISOFIX child seat fastening system at the rear, with additional restraining points at the top	•						-			•	•	•	•	-	-	•
Safety bodyshell:																
 Bumper system with replaceable deformation elements at the front and rear designed to absorb impacts at speeds of up to 15 km/h 	•	•		•	•	•	-			•	•	•	•		-	•
- Integrated side impact protection in doors																
Seatbelts:																
 Ergonomic seatbelt system at the rear, with 3-point seatbelts for all rear seats and integrated belt catches, seatbelts in interior colour 	•	-	•	•	•	-	-	-		•	•	-	•	-	-	•
 Inertia-reel seatbelts at the front and for the two outer rear seats, with belt tensioner, seatbelts in interior colour 	•									•						•
Exterior design																
Bumpers in body colour																
Exhaust tailpipe, chrome matt																
Exterior mirrors in body colour, electrically adjustable, aspheric																
Exterior door handles, roof trim strips and bumpers in body colour																
Indicators in white (front)																
Metallic paint																
Ornamental front grille, kidney grille slats in black and chrome surround	•		•	-	-	-	-	_	-		•		-	-	-	-
Ornamental front grille, kidney grille slats in chrome and chrome surround	-	-	-							-	-	-			-	•
Shadow Line, high-gloss																
Trimming around side windows and window recess finishers in chrome	-	-	-	•	•		-	•		-	-	-			-	•

					Drive		Drive		Drive			cDrive			¢Drive	
	316i	318i	320i	325i	325i xDrive	330i	330i xDrive	335i	335i xDrive	318d	320d	320d xDrive	325d	330d	330d xDrive	335d
				-										-		
Equipment packages																
Comfort package: includes through-loading system, automatic air conditioning, PDC, rain sensor, radio Professional, Cruise Control																
Exterior mirrors package, incl. fold-in function, memory function and automatic parking function																C
Innovations package: comfort access, Xenon Headlights with Adaptive Headlights and headlight washing system, high-beam assistant																
Luggage compartment package: includes luggage net on the right, floor net, 12-V socket on the left, adjustable multi-segment under-floor storage space, bag holder, waterproof folding box																
M sports package: special aerodynamics package, light-alloy wheels double- spoke 194 M or, optionally, star-spoke 193 M, sports seats, M leather steering wheel																
Wheels																
Runflat tyres and runflat indicator																
Wheels:						_						_				
– Steel wheels with full wheel covers, 7 J x 16", 205/55 R 16 tyres				-	_	-	_	-	_			-	_	_	_	-
- Light-alloy wheels multi-spoke 282, 7 J x 16", 205/55 R 16 tyres						-	_	-	_				_	-	_	-
– Light-alloy wheels double-spoke 268, 7 J x 16", 205/55 R 16 tyres						-	_	-	_				_	_	_	-
– Light-alloy wheels star-spoke 283, 7 J x 16", 225/50 R 16 tyres						-	_	-	_				_	-	_	-
– Light-alloy wheels V-spoke 285, 8 J x 17", 225/45 R 17 tyres																
- Light-alloy wheels double-spoke 161, 8 J x 17", 225/45 R 17 tyres																
– Light-alloy wheels multi-spoke 284, 8 J x 17", 225/45 R 17 tyres																
Light-alloy wheels star-spoke 286 with mixed tyres, 8 J x 17", 225/45 R 17 front tyres, 8.5 J x 17", 255/40 R 17 rear tyres																
 Light-alloy wheels star-spoke 287 with mixed tyres, 8 J x 18", 225/40 R 18 front tyres, 8.5 J x 18", 255/35 R 18 rear tyres 																
Interior design																
Door sill finishers with BMW lettering in chrome																
Foot mats in velours																
Instrument panel with circular speedometer and rev counter displays, as well as fuel gauge and fuel consumption display, 335i with oil temperature display					•	•	•		•			•	•			Ŀ
Interior trims:																
– Satin Silver, matt																
– Aluminium high finish																
– Fine-wood trim Walnut, light																
– Fine-wood trim Burr Walnut																0
– Grey, high-gloss																0
– Black, high-gloss																C
Roofliner in Anthracite																0
Upholstery:																
- Vertex cloth										_						-
– Vertex cloth – Impulse cloth/leather combination																

					325i xDrive		330i xDrive		335i xDrive			320d xDrive			330d xDrive	
	316i	318i	320i	325i	325i>	330i	330i	335i	335i>	318d	320d	320d	325d	330d	330d	335d
Transmission and technology																
4-cylinder in-line diesel engine with four-valve technology	_	-	_	-	_	-	_	_	_				_	-	-	-
4-cylinder in-line petrol engine with four-valve technology				-	_	-	-	-	_	-	_	-	_	-	_	-
6-cylinder in-line diesel engine with four-valve technology	_	-	_	_	_	_	-	_	_	-	_	_				
6-cylinder in-line petrol engine with four-valve technology	-	-	_							-	_	-	_	-	_	-
6-speed manual transmission																-
6-speed automatic transmission with Steptronic																
Active Steering	-	-			_		-		_	-		-			_	
Auto Start/Stop function (in combination with 6-speed manual transmission)				-	-	-	-	-	-				-	-	-	-
BMW Diesel with BluePerformance (in conjunction with 6-speed manual transmission)	-	-	-	-	-	-	-	_	-	-	-	-	-		-	-
Brake Energy Regeneration																
Centre lock switch for central locking																
Common Rail Technology	-	-	-	-	-	-	-	-	-							
Diesel particle filter	-	-	-	-	-	-	-	-	-							
Double-joint spring strut front axle																
Double-VANOS										-	-	-	-	-	-	-
Emissions standard: EU4										-	-			-	-	
Emissions standard: EU5-compatible ¹	-	-	-	-	-	-	-	-	-			-	-			-
Five-link rear suspension																
Fuel guard for diesel models	-	-	-	-	-	-	-	-	-							
High Precision Injection (spray-guided direct injection)	•				-				-	-	-	-	-	-	-	-
Light-alloy cylinder head																
M leather steering wheel with gearshift paddles (only in conjunction with 6-speed automatic transmission)	-	-	-							-	-	-				
M sports suspension					-		-		-			-			-	
Optimum Shift Indicator (in combination with 6-speed manual transmission)																-
Power steering	-	-	-	-	-	-	-		-	-	-	-	-	-	-	
Servotronic					-			_	-		-		-	_	-	-
Sports leather steering wheel with gearshift paddles (only in conjunction with 6-speed automatic transmission)	-	-	-							-	-	-				
Turbocharger with variable turbine geometry	-	-	-	-	_	-	-	-	_							-
Twin Turbo	-	-	-	-	-	-	-			-	-	-	-	-	-	-
Variable Twin Turbo	-	-	-	-	-	-	-	-	-	-	-	-	-	-	-	-
xDrive all-wheel drive	-	-	-	-	•	-		_	•	-	-		-	-	-	-
Driver assistance																
Cruise Control, Active (ACC)	-	-	-							-	-	_				
Cruise Control (operated via control stalk)				-	-	_	-	_	-				-	-	-	-
					_		_	_	_				_	_	_	_

- - - 0 0 0 0 0 - - - 0 0 0 0

¹ Will be EU5-compliant once the EU5 standard enters into force, based on EU regulation 715/2007 [EC] dated 20 June 2007.

Cruise Control with braking function (operated via control stalk)

Park Distance Control (PDC) front and rear, or rear only

High-beam assistant

					ē		e/e		e/e			м			ve	
	316i	318i	320i	325i	325i xDrive	330i	330i xDrive	335i	335i xDrive	318d	320d	320d xDrive	325d	330d	330d xDrive	335d
	.,	.,		.,	.,	.,		.,	.,	.,	.,	.,	.,	.,		.,
Light and sight																
Adaptive Headlights with variable light distribution, incl. turning lights																
Fog lights, including heated screenwasher nozzles and exterior mirrors																
Halogen headlights with four light rings used as daytime running lights																
Headlight washing system																
Interior and exterior mirrors with automatic anti-glare function																
Interior mirror with automatic anti-glare function																
Interior mirror with digital compass																
"LIGHTS ON" warning																
Lights package with vicinity lighting integrated in handles, exit lights at the front	-	-	-							-	-	-				
Lights package with vicinity lighting integrated in handles, exit lights at the front, reading lights front and rear, front footwell lights, illuminated vanity mirrors for driver and front passenger and soft light function at the rear				-	-	-	-	-	-				-	-	-	-
Rain sensor, incl. automatic driving lights																
Reading lights front and rear, front footwell lights, illuminated vanity mirrors for driver and front passenger and soft light function at the rear	-	-	-			•				-	-	-		•		•
Soft-light function at the front																
Taillights, including LED light rods and LED indicators		_		-	-	-		-	-	-	-	-	-	-	-	
Xenon Headlights for high and low beam, automatic headlight range control, LED indicators and four light rings used as daytime running lights																
Interior																
Air conditioning (incl. microfilter)				-		-						-				
Automatic air conditioning with rear air vents (including automatic air re-circulation, fogging and solar sensors and residual heat button)																
Auxiliary heating with remote control																
Climate comfort windscreen							-									
Heat insulation glass, green, all-round	-	_		-		-		-		-	-	-	-	-		-
Seats/seat comfort:		_		_		_		_		_		_		_		
- Headrests, three at the rear, all fold down - Headrests, three at the rear, central headrest folds down																
- Lumbar support for driver and front passenger seat, electric						-		-								
- Seat adjustment, electric, with memory function for driver's seat																
- Seat adjustment, partly electric																
- Seat heating for driver and front passenger seat																
- Sports seats for driver and front passenger, with manual adjustment, incl. electric backrest width adjustment																
- Standard seats with manual adjustment																
Steering wheels:																
 Leather steering wheel, three spokes, shift lever knob with chrome trim and handbrake lever handle in leather 																•
 Sports leather steering wheel, three spokes, shift lever knob and steering wheel with chrome trim and handbrake lever handle in leather 																
 M leather steering wheel, shift lever knob and handbrake lever handle in Aero leather 																
- Multifunction buttons for steering wheel				-	-	-	•	-	-		-	-	-		-	
Steering wheel heating for leather steering wheel and sports leather steering wheel																
Sunblinds for rear side windows, mechanical																
Sunblind for rear window, electric																
Sun protection glazing																

					Drive		Drive		Drive			Drive			Drive	
	316i	318i	320i	325i	325i xDrive	330i	330i xDrive	335i	335i xDrive	318d	320d	320d xDrive	325d	330d	330d xDrive	335d
Comfort and interior equipment																
Alarm system with radio remote control																
Armrest at the front, folding, with integrated storage compartment																
Armrest at the front, with individual adjustment																
Central armrest, rear, with two cupholders																
Comfort access																
Glass sliding/vent roof, electric, with comfort opening via car key																
Glove compartment, lockable and illuminated		-														
Lined luggage compartment, 460-litre capacity (335i and 335d: 450-litre capacity)	-	•	•	-	-	-	-		•	•	•	•	-	-	-	•
Luggage nets on front seat backs																
Personal Profile, personalisation of important operating functions																
Radio remote control for central locking, key with automatically recharging battery	•	•		•		•	-			•	-	•	-	•	-	•
Ski bag (in conjunction with through-loading system)																
Smoker's package, incl. front (with lid) and rear ashtrays and 12-V socket at the front																
Start/Stop button																
Storage compartment in the doors, front																
Storage tray in the centre console, front																
Storage compartment package (includes two fold-out cupholders at the front and rear, storage compartment on driver's side, two 12-V sockets and luggage nets on the front seat backs)																
Through-loading system (with asymmetrically split rear backrest, each section folding down separately), centre armrest with two cupholders																
Trailer tow hitch with pivot-mounted ball head and trailer stability control																
Window lifts, electric, front and rear, with open/close fingertip control, trap release and comfort opening/closing function											•					

					Drive		Drive		Drive			320d xDrive			330d xDrive	
	316i	318i	320i	325i	325i xDrive	330	330i xDrive	335	335i xDrive	318d	320d	320d)	325d	330d	330d >	335d
Entertainment, communication and information																
BMW ConnectedDrive – Telematics Services ¹ :																
– BMW Assist																
- BMW Online																
Navigation system ¹ :																
 Business, with 6.5" colour monitor, map and arrow display, combined CD/DVD drive, MP3 decoder, including iDrive Controller with direct menu control buttons, eight functional bookmarks, 2-tuner reception 																
 Business, with integrated mobile phone preparation with Bluetooth interface (incl. BMW Assist¹ and BMW Online¹) 																
 Professional, with high-definition 8.8" colour monitor, 3-D map and arrow display, DVD drive, hard disk drive for maps and audio data, MP3 decoder, including iDrive Controller with direct menu control buttons, eight functional bookmarks, 2-tuner reception 																
 Professional, with integrated mobile phone preparation with Bluetooth interface (incl. BMW Assist' and BMW Online') 																
- TV function for analogue and digital reception																
- Voice control system																
On-board computer (including Check Control)																
Radio/audio:																
- AUX-IN connection, incl. 12-V socket under the front armrest																
– BMW Individual High-End Audio System	-	-	-							-	-	-				
– CD changer (6 CDs), includes MP3 decoder, stowed in luggage compartment																
 DAB tuner for receiving additional digital audio broadcasts 																
– HiFi loudspeaker system																
– HiFi System Professional LOGIC7																
– Radio BMW Business CD, includes MP3 decoder																
- Radio BMW Professional CD, includes MP3 decoder, two-line display																
 USB/audio interface upgradeable to support connection of a mobile phone music player 																
Telephone, mobile phone preparation Business with Bluetooth interface (incl. BMW Assist ¹)																
Telephone, mobile phone preparation with Bluetooth interface																

316i 325i xDi 335i xDi 3330i xDi 3330i xDi 330d xDi 330d xDi 330d xDi 330d xDi 330d xDi 330d xDi
--

Weight												
Unladen, EU ¹	kg	1425 [1455]	1435 [1465]	1445 [1475]	1505 [1535]	1555 [1570]	1610 [1625]	1505 [1520]	1505 [1520]	1600 [1610]	1610 [1625]	1655
Unladen, EU ¹ (xDrive)	kg				1615 [1635]	1655 [1670]	1720 [1735]		1600 [1615]		1710 [1725]	-
Max. permissible	kg	1870 [1900]	1880 [1910]	1890 [1920]	1950 [1980]	2000 [2015]	2055 [2070]	1950 [1965]	1950 [1965]	2045 [2055]	2055 [2070]	2100
Max. permissible (xDrive)	kg	_	_	_	2060 [2080]	2100 [2115]	2165 [2180]	_	2045 [2060]	_	2155 [2170]	
Permitted load	kg	520	520	520	520	520	520	520	520	520	520	520
Permitted axle load, front/rear	kg	860 [1055]	895/1060	895/1060	935/1080	950/1100	995/1100	925/1080	925/1080	985/1105	995/1110	1015/1120
Permitted roof load	kg	75	75	75	75	75	75	75	75	75	75	75
Permitted trailer load, unbraked ²	kg	695	695	695	745	750	750	745	745	750	750	750
Permitted trailer load, braked, max. 12% gradient ²	kg	1100	1250 [1400]	1400 [1500]	1600 [1600]	1700 [1700]	1700 [1700]	1600 [1600]	1600 [1600]	1800	1800	1800
Permitted trailer load, braked, max. 8% gradient ²	kg	1500	1600 [1600]	1600 [1600]	1700 [1700]	1800 [1800]	1800 [1800]	1700 [1700]	1800 [1800]	1800	1800	1800
Permitted towbar download	kg	75	75	75	75	75	75	75	75	75	75	75
Engine ^{3,4}				·		·			·		·	
Cylinders/valves		4/4	4/4	4/4	6/4	6/4	6/4	4/4	4/4	6/4	6/4	6/4
Capacity	CC	1599	1995	1995	2996	2996	2979	1995	1995	2993	2993	2993
Stroke/bore	mm	75.7/82.0	90.0/84.0	90.0/84.0	88.0/85.0	88.0/85.0	89.6/84.0	90.0/84.0	90.0/84.0	90.0/84.0	90.0/84.0	90.0/84.0
Max. output	kW/rpm	90/6000	105/6000	125/6700	160/6100	200/6700	225/5800	105/4000	130/4000	145/4000	180/4000	210/4400
	hp/rpm	122/6000	(143/6000)	(170/6700)	(218/6100)	(272/6700)	(306/5800)	(143/4000)	(177/4000)	(197/4000)	(245/4000)	(286/4400
Max. torque	Nm/rpm	160/4250	190/4250	210/4250	270/ 2400–4200	320/ 2750–3000	400/ 1300–5000	300/ 1750–2500	350/ 1750–3000	400/ 1300–3250	520/ 1750–3000	580/ 1750–225
Compression ratio	:1	12.0	12.0	12.0	12.0	12.0	10.2	16.0	16.0	17.0	16.5	17.0
Transmission												
Standard transmission ratios	I/II:1	4.32/2.46	4.32/2.46	4.32/2.46	4.32/2.46	4.35/2.50	4.06/2.40	4.00/2.11	5.14/2.83	5.08/2.80	5.08/2.80	4.17/2.34
	III/IV:1	1.66/1.23	1.66/1.23	1.66/1.23	1.66/1.23	1.67/1.23	1.58/1.19	1.38/1.00	1.80/1.26	1.78/1.26	1.78/1.26	1.52/1.14
	V/VI/R:1	1.0/0.85/3.94	1.0/0.85/3.94	1.0/0.85/3.94		1.0/0.85/3.93	1.0/0.87/3.68	0.78/0.65/3.19	1.0/0.83/4.64	1.0/0.84/4.61	1.0/0.84/4.61	0.87/0.69/3
Final drive ratio	:1	3.64	3.39	3.46	3.07	3.15	3.08	3.07	2.56	2.35	2.35	2.81

Performance												
Top speed	km/h	210 [207]	210 [210]	228 [226]	2505 [248]	2505 [2505]	2505 [2505]	210 [210]	230 [228]	235 [233]	2505 [2505]	250⁵
Top speed (xDrive)	km/h	-	-	-	244 [242]	2505 [2505]	2505 [2505]	-	224 [222]	-	247 [247]	-
Acceleration 0–100 km/h	sec	10.8 [11.9]	9.1 [9.9]	8.2 [8.9]	6.7 [7.1]	6.1 [6.3]	5.6 [5.8]	9.3 [9.4]	7.9 [8.0]	7.4 [7.6]	6.1 [6.2]	6.0
Acceleration 0–100 km/h (xDrive)	sec	-	-	-	7.3 [7.7]	6.2 [6.4]	5.5 [5.6]	-	8.2 [8.3]	-	5.9 [6.0]	-
Acceleration 80–120 km/h in 4th/5th/6th gear (with standard transmission)	sec	11.1/14.8/—	9.4/12.4/—	8.3/11.0/—	7.3/9.1/—	6.2/7.7/—	5.3/6.3/—	8.4/11.3/—	6.6/8.4/—	6.4/8.2/—	4.8/6.1/—	-
Acceleration 80–120 km/h in 4th/5th/6th gear (xDrive)	sec	_	_	_	8.3/10.2/—	7.0/9.0/—	5.9/7.1/—	-	6.9/8.7/—	_	5.1/6.5/—	-

Fuel consumption ^{3, 4}												
Urban	l/100 km	7.7 [8.5]	7.9 [8.5]	8.4 [8.9]	9.8 [9.7]	9.9 [9.9]	13.2 [13.1]	5.7 [7.1]	6.0 [7.1]	7.6 [8.1]	7.3 [8.0]	9.1
Urban (xDrive)	l/100 km	-	-	-	10.9 [10.8]	11.0 [11.0]	14.1 [13.8]	-	6.7 [7.9]	-	8.3 [8.8]	-
Extra-urban	l/100 km	4.9 [5.2]	4.8 [5.2]	4.8 [5.1]	5.5 [5.6]	5.6 [5.6]	6.7 [6.9]	4.1 [4.4]	4.1 [4.4]	4.6 [5.1]	4.8 [5.2]	5.3
Extra-urban (xDrive)	l/100 km	-	-	-	6.1 [6.2]	6.2 [6.2]	7.1 [7.3]	-	4.6 [4.8]	-	5.5 [5.7]	-
Combined	l/100 km	5.9 [6.4]	5.9 [6.4]	6.1 [6.5]	7.1 [7.1]	7.2 [7.2]	9.1 [9.2]	4.7 [5.4]	4.8 [5.4]	5.7 [6.2]	5.7 [6.2]	6.7
Combined (xDrive)	l/100 km	_	-	-	7.9 [7.9]	8.0 [8.0]	9.7 [9.7]	-	5.4 [5.9]	-	6.5 [6.8]	-


For an explanation of the footnotes see the following page.

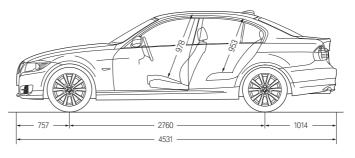
|--|

Fuel consumption ^{3, 4}												
CO ₂ emissions	g/km	142 [154]	142 [152]	146 [156]	170 [170]	173 [173]	218 [221]	123 [144]	128 [144]	153 [164]	152 [164]	177
CO ₂ emissions (xDrive)	g/km	_	-	-	189 [189]	193 [193]	232 [232]	-	143 [156]	-	171 [178]	-
Tank capacity, approx.	I	63	63	63	63	63	63	61	61	61	61	61

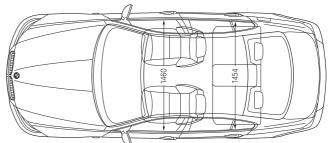
Wheels											
Tyre dimensions	205/55 R 16 H	205/55 R 16 H	205/55 R 16 V	205/55 R 16 W	225/45 R 17 W	225/45 R 17 W	205/55 R 16 H	205/55 R 16 V	225/45 R 17 W	225/45 R 17 W	225/45 R 17 W
Wheel dimensions	7 J x 16	8 J x 17	8 J x 17	7 J x 16	7 J x 16	8 J x 17	8 J x 17	8 J x 17			
Material	Steel	Steel	Steel	Light-alloy	Light-alloy	Light-alloy	Steel	Steel ⁸	Light-alloy	Light-alloy	Light-alloy

Electrical system												
Battery capacity	Ah	90 [70]	90 [70]	90 [70]	80	80	80	90	90 [80]	90	90	90
Alternator output	А	180	180	180	155 [180]	155 [180]	180	180	180	150	180	180
	W	2520	2520	2520	2170 [2520]	2170 [2520]	2520	2520	2520	2100	2520	2520









All dimensions in millimetres. Luggage compartment capacity (as per VDA standard): 460 litres (16.2 cu ft), for 335i and 335d: 450 litres (15.9 cu ft).

- ¹ The figure quoted includes a 90 per cent tank filling, 68 kg for the driver and 7 kg for luggage. Unladen weight applies to vehicles with standard equipment. Optional equipment may increase this figure.
- ² The overall weight of the trailer may not exceed the maximum permissible trailer load plus the maximum permissible towbar download.
- ³ The petrol engines are designed for RON 98 fuel. They may be run on RON 95 or RON 91 fuel (335i: not less than RON 95) with a decrease in engine power.
- ⁴ All the engines comply with the EU4 emissions standard. (The 318d, 320d, 330d and 330d xDrive are EU5-complatible (will be EU5-compliant once the EU5 standard enters into force, based on EU regulation 715/2007 [EC] dated 20 June 2007). The 330d with manual transmission and optional BluePerformance technology complies with EU6). Fuel consumption is determined in accordance with the ECE driving cycle made up approximately one-third urban traffic and two-thirds extra-urban driving (based on the distance coverd). CO₂ emissions are measured in addition to fuel consumption.
- Electronically limited.
- ⁶ Comes with 6-speed automatic transmission as standard.
- $^7\,$ Track width of the 330i, 335i, 325d, 330d and 335d models is 1,500 mm at the front, and 1,529 mm at the rear.
- ⁸ 320d xDrive: 7 J x 16, light-alloy wheels with 205/55 R 16 W tyres.
- Values in [] apply to vehicles with 6-speed automatic transmission.

All optional equipment in this catalogue is available fully installed ex works. For any additional wishes you may have, please see our comprehensive Accessories Catalogue, available from your BMW partner, who will be happy to advise you. More about BMW



www.bmw.com

BMW Recycling.

Your BMW is the product of a comprehensive recycling concept. But what exactly does that mean in practice? It means that all the requirements of recycling are taken into account from the start, in the initial development of a BMW. One example is careful material selection designed to preserve resources and to ensure efficient recycling compatible with the environment. Each BMW is designed and built for simple and economic recycling after its long running life. Since 1994, we have been collecting the know-how required for this purpose at the unique BMW Recycling and Dismantling Centre (RDC) near Munich. At the same time, the BMW Group is establishing a complete network of vehicle recycling facilities within Europe, focusing in the process on the high standards of quality and environmental care that BMW is renowned for. Please contact your BMW partner on all matters regarding your end-of-life vehicle. They will be happy to help.

The models illustrated in this brochure show the specifications for the German market. In part, they include optional equipment and accessories not fitted as standard. According to the specific requirements of other markets, alterations in models, standard and optional equipment, as described in this brochure, may occur. For precise information please contact your BMW partner. Subject to change in design and equipment. © BMW AG, Munich/Germany. Not to be reproduced wholly or in part without written permission of BMW AG, Munich.

BMW recommends @Castrol